213 (M⁺, 19), 184 (63), 156 (100). This forms a striking contrast to the selective 1,6 addition of organocopper reagents to the conjugated dienoates.¹⁸

Although sodium dimethyl malonate was either unreactive (with 1, $R_2^1 = -(CH_2)_{4-}$) or gave many products (with 2, at least 7 spots except for the starting spot on a silica gel plate, 8:1 PhH-EtOAc), a variety of organolithium and -magnesium compounds,¹⁹ possessing harder carbanion character, reacted with α,β -unsaturated thioamides with similar ease and selectivity. The present reaction with phenylmagnesium bromide, vinylmagnesium bromide, lithiodithiane, and dimsyllithium, coupled with the quenching with a variety of electrophiles, provides an extremely desirable feature since these functionalities may be employed in further structural transformations. Work is in progress to investigate the full scope of the present reaction and to apply our method to the synthesis of naturally occuring compounds.

References and Notes

- (1) (a) For the desulfurization with Raney nickel, see G. R. Pettit and E. E. van Tamelen, Org. React, 12, 385 (1962), and references cited therein. (b) Thioamides have also been desulfurized in high yields with excess LiAIH4 Y. Tamaru, T. Harada, and Z. Yoshida, J. Am. Chem. Soc., 100, 1923 (1978)
- (a) M. Roth, P. Dubs, E. Götshi, and A. Eschenmoser, Helv. Chim. Acta, 54, (2) 710 (1971); (b) G. C. Gerrans, A. S. Howard, and B. S. Orlek, *Tetrahedron Lett.*, 4171 (1975); (c) A. Gossauer, R.-P. Hinze, and H. Zilch, *Angew*. Chem., 89, 429 (1977).
- R. Gompper and W. Elser, "Organic Syntheses", Collect. Vol. V, Wiley, New York, N.Y., 1973, p 780.
- Amides and thioamides are easily convertible to each other generally in (4)high yields by the treatment of amides with P2S53 (from amides to thioamides) and by a basic hydrolysis of S-alkyl onlum salts (from thioamides to amides).^{1b} For the transformations of amides to ketones, aldehydes and carboxylic acid, see (a) J. Zabicky, "The Chemistry of Amides", Wiley, New York, N.Y., 1970, pp 800, 847; (b) P. G. Gassman, "The Chemistry of P. K. G. Hodgson, and R. J. Balchunis, J. Am. Chem. Soc., 98, 1276 (1976).
- (a) R. B. Woodward, Pure Appl. Chem., 17, 519 (1968); 25, 283 (1971);
 33, 145 (1973). (b) A. Eschenmoser, Q. Rev., 24, 366 (1970).
 S. Takano, M. Hirama, T. Araki, and K. Ogasawara, J. Am. Chem. Soc., (5)
- (6) 98, 7087 (1976).
- (a) M. Dagonneau and J. Vlalle, Bull. Soc. Chim. Fr., 2067, (1972). (b) P. (7)Beak and J. W. Worley, *J. Am. Chem. Soc.*, **92**, 4142 (1970); **94**, 597 (1972). (c) D. Paquer and R. Pou, *Bull. Soc. Chim. Fr.*, 3887 (1972). P. Metzner and J. Vialle, *Bull. Soc. Chim. Fr.*, 1703 (1973).
- (9) E. Schaumann and W. Walter, Chem. Ber., 107, 3562 (1974)
- (10) J.-L. Burgot, J. Masson, and J. Vialle, *Tetrahedron Lett.*, 4775 (1976).
 (11) D. Seebach, *Chem. Ber.*, 105, 487 (1972).
- (12) In some and special cases thicketones reacted with organolithium and -magnesium reagents selectively at the C=S carbon atoms: (a) D. Paquer and J. Vialle, C. R. Hebd. Seances Acad. Sci., Ser. C, **275,** 589 (1972); (b)
- M. Dagonneau, ibid., **276**, 1683 (1973). (13) G. H. Posner, *Org. React.*, **19**, 44 (1972)
- (14) With Grignard reagents crotonamides (N,N-dialkyl-, N-alkyl-, N-aryl-, and N,N-diaryl-) react to give the 1,4-addition products in quantitative to ~40% yleids mainly depending on the nature of N substituents: M. S. Kharasch and O. Reinmuth, "Grignard Reactions of Nonmetallic Substances", Prentice-Hall, New York, N.Y., 1954, p 875 and pp 885, 886.
- (15) Considerable controversy surrounds the mechanism of the addition reaction of organometallics to thiocarbonyl compounds: (a) D. Paquer, Bull. Soc. Chim. Fr., 1439 (1975); (b) P. Beak, J. Yamamoto, and C. J. Upton, J. Org. Chem., **40**, 3052 (1975); (c) A. Ohno, K.Nakamura, Y. Shizume, and S. Oka, Bull. Chem. Soc. Jpn., **50**, 1003 (1977).
- (16) (a) P. J. W. Schuijl and L. Brandsma, Reci. Trav. Chim. Pays-Bas, 87, 929 1968); (b) S. Takano, E. Yoshida, M. Hirama, and K. Ogasawara, J. Chem. Soc., Chem. Commun., 776 (1976).
- (17) To 2 equiv of lithium di-n-butylcuprate, 3 was also unreactive and was recovered completely
- (18) (a) J. M.-Petersen, C. Bretting, P. M. Jorgensen, S. Refn, and V. K. Andersen, Acta Chem. Scand., 15, 277 (1961); (b) T. Cohen, G. Herman, J. R. Falck, and A. J. Mura, Jr., J. Org. Chem., **40**, 812 (1975); (c) T. Cohen, D. Kuhn, and J. R. Falck, *J. Am. Chem. Soc.*, **97**, 4749 (1975).
- (19) AllyImagnesium bromide (3 equiv in diethyl ether) reacted with 2 at the C=S carbon atom to give N,N-dimethyl-1,1-diallyl-2-methyl-2-propenylamine in 47% isolated yield. Details of the reaction with allylmagnesium halides will be reported elsewhere. For the reaction of thicketones with allylmagnesium halldes, which provide tert-thiols, see M. Dagonneau and J. Vialle, Tetrahedron, 30, 415 (1974).

Yoshinao Tamaru, Toshiro Harada Hiromitsu Iwamoto, Zen-ichi Yoshida*

Department of Synthetic Chemistry Kyoto University, Yoshida, Kyoto 606, Japan Received March 13, 1978

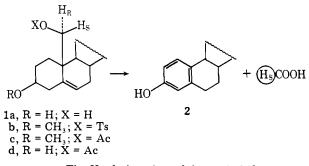
Biosynthesis of Estrogens. Assignment of the Chemical Shift of the 19-pro-Chiral Hydrogen Atoms of a 19-Hydroxy Precursor

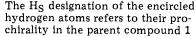
Sir:

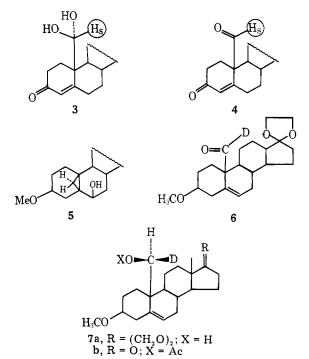
Akhtar and Skinner¹ have shown that the conversion of **1a** to an estrogen (2) by placental enzymes is a stereospecific process involving the removal of a specific 19-pro-chiral hydrogen atom, as water. The second 19-pro-chiral hydrogen atom is retained by the formic acid released in the aromatization reaction. It was then accepted that, in the biosynthetic transformation of androgens to estrogens, a 19-pro-chiral hydrogen atom is eliminated during the NADPH-oxygendependent oxidation of 1a to 3 and $4.^1$

To determine which of the 19-hydrogen atoms is lost as water and which is retained by the formic acid, it was necessary to differentiate the pro chiralities of the C-19 hydrogen atoms of 1. These pro chiralities were inferred from an NMR investigation of the chiral $19^{-2}H_1$ alcohol(s) and from the product(s) of the rearrangements of the corresponding 19-tosyl ester(s) (1b) to a 5(10)-cyclopropyl- 6β -hydroxy derivative(s)² (5). Based on these considerations, the 19-hydrogen atoms of the 19-acetates 1c and 1d were assigned the following chemical shifts: $^{2}\delta$ 4.44 (H_R) and 3.95 (H_S).

The chemical shifts of the 19-hydrogen atoms of (19R)- and (19S)-19-methylandrost-5-ene- 3β , 17 β , 19-triols, whose configurations were established by x-ray crystallography were in accord with these assignments.³ The x-ray studies revealed that







© 1978 American Chemical Society

the initially inferred C-19 chiralities of these compounds had to be reversed.⁴

From these indirect assignments, it was postulated that the "second hydroxylation" of **1a** proceeds with the elimination of the 19-*pro-R* hydrogen and that the formic acid retains the 19-*pro-S* hydrogen atom.^{2,3}

Because of the biological importance of the estrogen formation process, we reinvestigated the problem and present direct proof for the assignment of the chemical shifts of the C-19 hydrogen atoms of the 19-acetate **1c**.

It has been conclusively established that the reduction of aldehydes by horse liver alcohol dehydrogenase (HLAD) and NADH involves the stereospecific transfer of a 4-pro-R hydrogen atom of NADH to the re face of the aldehyde.^{5,6} It follows that the hydrogen atom originating from the NADH is the 1-pro-R hydrogen atom of the derived alcohol. Therefore, reduction of the 19-deuterioaldehyde (6) with HLADH and NADH should yield the 19S, $19-^{2}$ H alcohol (7a). Previous attempts at reducing 19-aldehydes with HLAD-NADH failed. We have now succeeded, for the first time, in reducing 6 enzymatically and have obtained, presumably, optically pure 7b in low yield (~0.3-0.8%). It is likely that the low yield of the enzymatic alcohol formation is due, at least in part, to the very *limited* solubility of the aldehyde in the aqueous medium.

The required 6 was obtained by LiAl²H₄ reduction of methyl 17-ethylenedioxy- 3β -methoxyandrost-5-ene- 10β -carboxylate and oxidation of the resulting 19- d_2 alcohol (CrO₃-pyridine). The expanded NMR spectrum of the aldehyde 6 did not show a signal for an aldehydic hydrogen (~99% deuteration).

The deuterated aldehyde 6 (100 mg) was then diluted with a trace amount of 19-tritiated aldehyde 6 (~40 μ g, 4.48 \times 10⁶ dpm of ³H) and dissolved in ethylene glycol monoethyl ether acetate (5 mL). An aliquot of the aldehyde solution (\sim 55 μ L) was placed in a 25-mL Erlenmeyer flask containing water (5 mL) and Tween 80 (1 drop). The mixture was warmed to 50 °C and hand shaken. The obtained emulsion was cooled to 37 °C and then cyclohexanol (80 μ L), phosphate carbonate buffer (0.02 M, pH 8.7, 3 mL), NAD (4 mg), and alcohol free HLAD (1.5 mg) were added sequentially. The mixture was incubated in the air for 20 h at 37 °C. A total of 90 incubations was carried out, using all of the aldehyde solution. The contents of the flasks were combined and continuously extracted with ethyl acetate for 24 h. The extract was washed, dried, and concentrated. The resulting residue was fractionated on TLC (silica gel, hexane-ethyl acetate (7:3)) and most of the aldehyde 6 was recovered (4.03 \times 10⁶ dpm of ³H, 90% recovery). The product from the zone corresponding to the 19-alcohol 17-ketal 7a (3.6×10^4 dpm of ³H, 0.8% yield) was isolated and treated with 0.4 N aqueous methanolic HCl (5 mL, 50 °C, 15 min), and, following acetylation, the crude $[19-^{2}H]-(19S)-19$ -acetoxy-3 β -methoxyandrost-5-ene-17-one (7b) was obtained. The acetate was extensively purified by TLC and high pressure liquid chromatography (Partisil 10/20 column, eluted with isooctane-2-propanol (95:5), pressure 270 lb, flow rate 1 mL per minute). The resulting homogeneous 7b $(1.3 \times 10^4 \text{ dpm})$ of ³H, 0.3% yield) was dissolved in CDCl₃ (100 μ L) and its 90-MHz ¹H NMR spectrum was recorded (Bruker SXP instrument).

The spectrum of the **7b** showed a signal for the 19-pro-R hydrogen at δ 4.45 and was *devoid* of a signal at δ 3.95. It is evident that, within the limits of the sensitivity of the NMR procedure, the HLAD-NADH reduction was completely stereospecific. In view of the demonstrated stereospecificity of the reaction and in the absence of any evidence to the contrary, it may be assumed with considerable certainty that the reaction proceeded in the proven, conventional manner. Hence, it may be concluded that a hydrogen derived from 4-pro-R of NADH was added to the re face of the aldehyde **6** to yield 19S alcohol. Therefore, our results provide proof for the assignment of the chemical shifts of the 19-pro-R and of the 19-pro-S (δ 3.95) hydrogen atoms of **7b.** It follows that the biosynthesis of estrogens by placental enzymes indeed involves the removal of the 19-pro-R hydrogen of 1 as water, and that the formic acid retains the 19-pro-S hydrogen, as previously proposed.⁷

References and Notes

- M. Akhtar and S. J. M. Skinner, *Biochem. J.*, **109**, 318 (1968); S. J. M. Skinner and M. Akhtar, *ibid*. 114, 75 (1969).
- (2) D. Arigoni, R. Battaglia, M. Akhtar, and T. Smith, J. Chem. Soc., Chem. Commun., 185 (1975).
- (3) Y. Osawa, K. Shibatu, O. Rohrer, C. Weeks, and W. L. Duax, J. Am. Chem. Soc., 97, 4400 (1975).
- (4) J. Wicha and E. Caspi, J. Chem. Soc., 1740 (1968); 947 (1969).
- G. Popjak, "The Enzymes", P. D. Boyer, Ed., Academic Press, New York, N.Y., 1970, p 115.
 R. Bentley, "Molecular Asymmetry in Biology", Academic Press, New York,
- (7) This work was supported by NIH Grant GM 19882-12. The NMR spectra were
- (7) This work was supported by NIH Grant GM 19882-12. The NMR spectra were recorded on the Worcester Consortium NMR facility instrument (Bruker SXP) purchased with funds from NSF Equipment Grant CHE77-09059.

E. Caspi,* E. Santaniello, K. Patel T. Arunachalam, C. Eck

The Worcester Foundation for Experimental Biology Shrewsbury, Massachusetts 01545 Received March 7, 1978

Synthesis of Transition Metal Complexes of Cycloheptatrienylidene

Sir:

For some years we have been interested in the chemistry of cycloheptatrienylidene, a reactive intermediate in which the vacant p orbital of the carbene is an integral component of an aromatic π system.¹

The relatively recent widespread interest in the chemistry of transition metal complexes of carbenes and especially those not stabilized by heteroatoms² piqued our curiosity as to the physical and chemical properties of transition metal complexes of cycloheptatrienylidene and related carbenes. In this communication we report a synthetic method that may be general for preparing this type of complex.

Although the synthetic approach to carbene complexes of transition metals that has found the widest use (addition of RLi to a CO ligand)³ had no potential for the synthesis of cycloheptatrienylidene complexes, there have been reported isolated methods⁴⁻⁷ that appeared to have some chance of being useful for our purposes. Unfortunately, all attempts to apply known methods to the formation of cycloheptatrienylidene complexes failed. Reaction of either dichloro-, dibromo-, or 7,7-dimethoxycycloheptatriene with $Na_2Cr(CO)_5$ or $Na_2Fe(CO)_4$ gave only reduction of the tropyl ring,⁸ as did reaction of tropylium salts with NaFe(CO)₄H. Reaction of heptafulvene with diphenylcarbene(pentacarbonyl)tungsten(0) gave no trace of 1,1-diphenylethylene and decomposition of the sodium salt of tropone tosylhydrazone in the presence of methylcyclopentadienyldicarbonyl(THF)manganese gave no sign of a carbene complex.

In view of the facile reduction of the tropyl cation, a synthetic approach was sought in which the carbon-metal bond is formed before the final unsaturation is introduced into the ring. Drawing on the well-known displacement of halides from transition metals by alkyl and aryl Grignard and lithium reagents⁹ and a reported carbene synthesis by hydride abstraction,¹⁰ the reaction sequence outlined in Scheme I was attempted.